**PKP-SI Series** 


PKP-2200-SI PKP-2300-SI PKP-2400-SI PKP-2500-SI PKP-2600-SI PKP-3500-SI







DESIGN YOUR OWN PROTOTYPE ONLINE



## FLEXIBLE - SMART - RUGGED

PKP-2200-SI, PKP-2300-SI, PKP-2400-SI, PKP-2500-SI, PKP-2600-SI and PKP-3500-SI are a compact keypads based on CAN protocol. They come equipped with keys with interchangeable 15 mm inserts. The keypads are water and dust resistant, and can be installed both inside and outside the cockpit. RGB led lights and the ease with which icons can be switched in and out make it possible for the user to customize each key in a wide range of variations.





#### **SOFTWARE FEATURES**

CAN and RS485 Keypad Addresses - Assign any valid CAN and RS485 address to the keypad. Communicate on either BUS simultaneously.

J1939 Address Claim Transmission - Keypads no longer have to be pre-programmed to a specific address. This enables customers that work in applications in the field without access to a GUI to use any replacement keypad on-hand. The keypad can be configured to automatically announce its address and accept a new address assignment as appropriate.

Event Status Transmission - The keypad can send messages to the BUS indicating a button press or a button release event has occurred. This confirmation allows digital systems to have the same input acknowledgements as that of the latching position of a mechanical switch.

Periodic Status Transmission - The keypad sends a continuous broadcast of messages indicating the press or release status of each button at that instance. The frequency of these messages can be adjusted in a wide range.

Online Set-up - An online set-up system makes it possible to select and design your own prototype, then order it directly on blinkmarine.com.

Periodic Heartbeat - The keypad sends a continuous broadcast of messages indicating it is functioning correctly. The frequency of these messages can be adjusted in a wide range.

CANopen Communications Protocol - Fully compliant with Device Profile 401d.

### **HARDWARE FEATURES**

IP67/IP69K waterproof rating - Guaranteed to be dust tight and sealed against water immersion to a depth of 1 meter for up to 1 hour. The IP69K rating provides protection against high pressure water at high temperature spray downs.

UV Protected - UVB 400 hours: Keypad is highly resistant to deterioration caused by exposure to sunlight.

Customizable inserts - The replacement system for individual inserts makes modifying the keypad layout simpler and more economical. Hundreds of different stock inserts can be viewed at blinkmarine.com, and it is possible to order customized ones.

A membrane compensation valve which self compensate the internal pressure within the keypad, alleviating mechanical stresses that can be produced by shifts in external temperatures.

A membrane compensation valve which self compensate the internal pressure within the keypad, alleviating mechanical stresses that can be produced by shifts in external temperatures.

The keypad's symmetrical design and spacing between keys makes it easier to install multiple keypads alongside one another.

## STANDARD FEATURES

- Reconfigurable keys
- Relegendable buttons
- LED state & status configurable ON/OFF, momentary,
- Vertical or horizontal mount
- LED backlit icons
- Multicolor indicator rings
- · Laser etched icons toggle & scroll
- Hundreds of stock icons to choose from

## SOFTWARE FEATURES

- Change CAN or RS485 keypad LED acknowledgement addresses independently
- Periodic status transmission
- Heartbeat
- Event status transmission
- Address claim transmission • RS485, CANopen and J1939
- OTHER BENEFITS
- Programmer's manual available to help support

plug-and-play reconfigurability

· Available in fixed legends

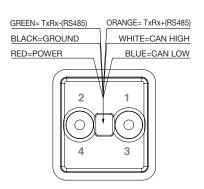
## SPECIFICATIONS FOR STANDARD KEYPADS

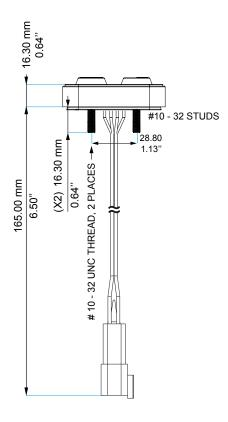
						00000 00000 00000			
ELECTRICAL	PKP-2200-SI	PKP-2300-SI	PKP-2400-SI	PKP-2500-SI	PKP-2600-SI	PKP-3500-SI			
Supply Voltage	12-24Vdc Nominal (8-32VDC)								
Standby Current	<50 mA								
Communication BUS	RS485, CANopen, J1939								
MTBF	240512 hours	239870 hours	238506 hours	178005 hours	238506 hours	173498 hours			
	(in accordance with MIL-HDBK-217 – operating environment Ground Mobile)								

#### **MECHANICAL**

Connector	Deutsch DTO4-4P								
Switch Life	3 million operations								
Mounting Studs	#10-32 Steel								
Keypad	Silicone rubber with polyurethane hardcoat								
PC Board	1,6mm thick, Nema Grade FR-4, double clad with 1oz copper								
Operating Temperature	-40°C to +70°C								
Storage Temperature	-40°C to +85°C								
Thermal Shock	-40°C to +85°C According to table 2 of ISO16750-4								
Humidity	O to 98% (no condensation)								
UV Protection	UVB 400 hours								
Salt Spray	Per ASTMB117								
Chemical Resistance	Deet, Engine Cleaner, Isopropyl Alcohol, Suntan Lotion, Multi-Purpose Cleaner, Orange Citrus Cleaner, Muriatic Acid								
Ingress Protection Rating	IP67/IP69K								
Weight*	110 gr	140 gr	170 gr	196 gr	220 gr	360 gr			

<sup>\*</sup>insert excluded

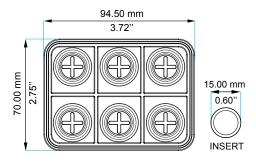


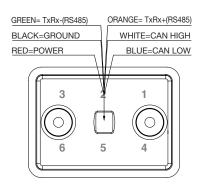


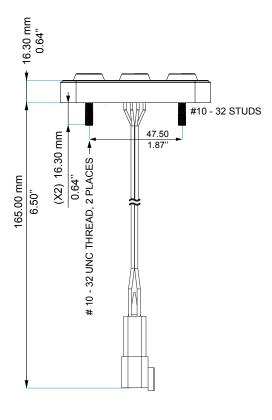
MOUNTING NOTES: Nuts thread: #10-32 Maximum torque: 1,8Nm

Note: all connection wires are the same length

PKP-2300-SI





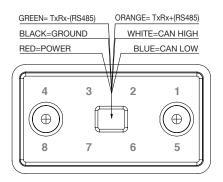


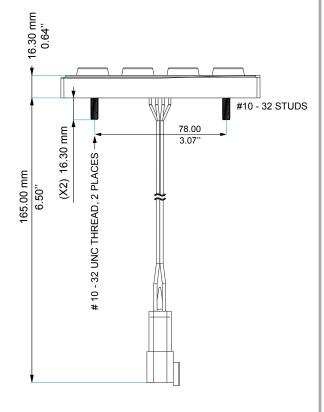
MOUNTING NOTES: Nuts thread: #10-32 Maximum torque: 1,8Nm

Note: all connection wires are the same length

# 123.50 mm 4.86" 15.00 mm 0.60" INSERT

PKP-2400-SI

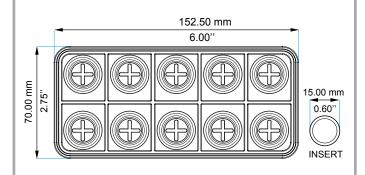


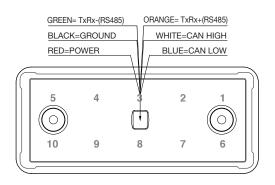


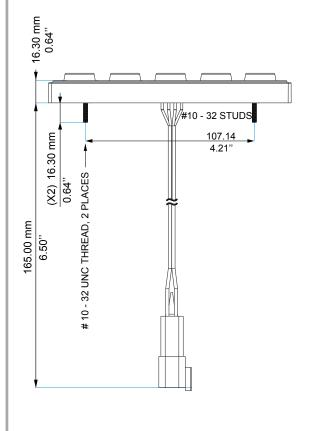
MOUNTING NOTES: Nuts thread: #10-32 Maximum torque: 1,8Nm

Note: all connection wires are the same length



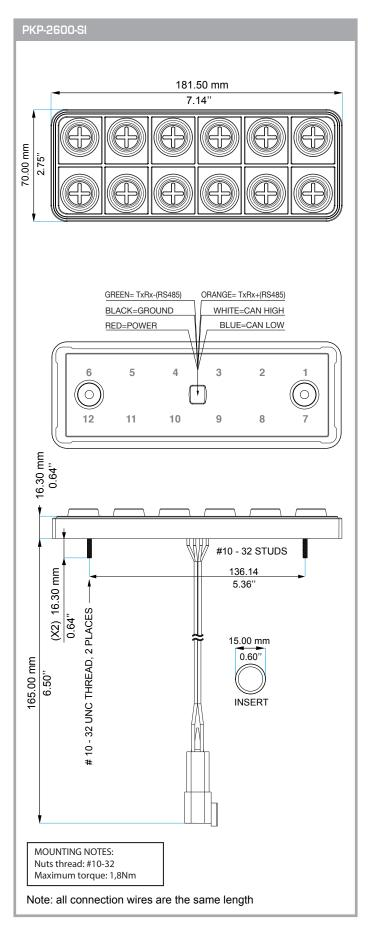






MOUNTING NOTES: Nuts thread: #10-32 Maximum torque: 1,8Nm

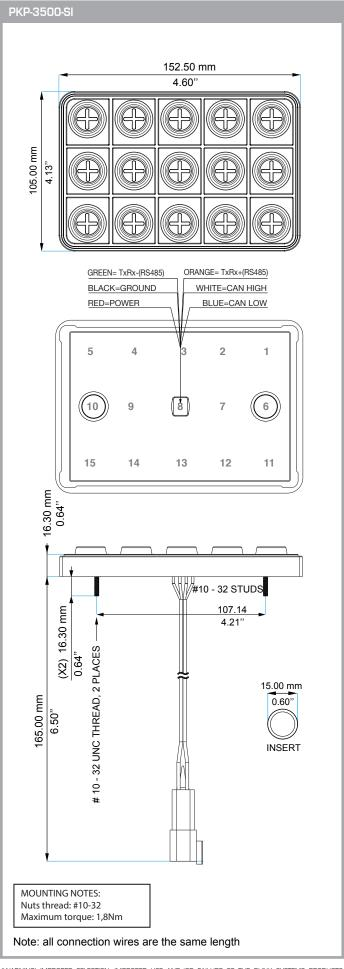
Note: all connection wires are the same length





#### Blink S.r.l.

Via Montefeltro, 6 - 20156 Milano - Italy Tel. +39 02 3088583 - Fax +39 02 33406697 www.blinkmarine.com - info@blinkgroup.com



IWARNING! IMPROPER SELECTION, IMPROPER USE AND/OR FAILURE OF THE BLINK SYSTEMS PRODUCTS DESCRIBED HEREIN OR RELATED ITEMS CAN CAUSE DEATH, PERSONAL INJURY AND PROPERTY DAMAGE. This document and other information from Blink, provide product and/or system options for further investigation by users having technical expertise. Its important to analyze all aspects of the application, including consequences of any failure. Due to the variety of operating conditions and applications for these product(s), the manufacturer of the application is solely responsible for marking the final selection of the product(s) and assuring that all performance, safety and warning requirements of the application are met. The products described herein, including without limitation, product features, specifications, designs, availability and pricing, are subject to change by Blink at any time without notice.